

For Sale | Best Offer

12 Single-Family Parcels located between 232nd St SW and 233rd Place SW west of 60th Ave W | Mountlake Terrace, WA 98043

*Zoning information can be found at https://cityofmlt.com/338/Town-Center-Subarea-Plan



Tiffini Connell (206) 283-5212



Cori Whitaker (206) 795-4361



MOUNTLAKE TERRACE DEVELOPMENT SITE

For Sale | Best Offer

12 Single-Family Parcels located between 232nd St SW and 233rd Place SW west of 60th Ave W | Mountlake Terrace, WA 98043

West Coast Commercial Realty and Windermere Real Estate / North are pleased to present this unique 12-parcel development assemblage in Mountlake Terrace's Town Center Zoning District 1, directly north of the new Sound Transit Lite Rail Station at I-5 and 236th St SW. This 8.5 mile section is estimated to be completed in 2024 and will link Mountlake Terrace with Seattle, SeaTac, Lynnwood, Mercer Island and Bellevue.

The assemblage is comprised of twelve single-family home owners who are cooperating with each other for marketing purposes to bring this 128,501 SF of land, zoned TC-1, to the market. As part of the Town Center Subarea Plan, the City of Mountlake Terrace is planning a pedestrian connection through Veteran's Memorial Park starting at the entrance to the assemblage leading to the Light Rail Station.

The opportunity to purchase twelve single-family homes in a prime development corridor, all cooperating with each other, is highly unique. Call today for more details!

*Zoning information can be found at https://cityofmlt.com/338/Town-Center-Subarea-Plan









Tiffini Connell (206) 283-5212

www.wccommercialrealty.com



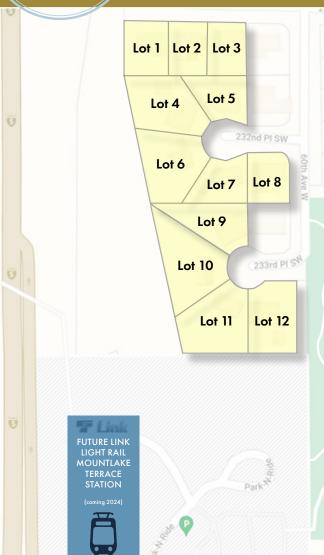
Cori Whitaker (206) 795-4361




MOUNTLAKE TERRACE DEVELOPMENT SITE

For Sale | Best Offer

12 Single-Family Parcels located between 232nd St SW and 233rd Place SW west of 60th Ave W | Mountlake Terrace, WA 98043









128,501 +/-

transit oriented development site Lot 1: 6102 232nd St SW. Mountlake Terrace, WA 98043

Lot 2: 6006 232nd St SW. Mountlake Terrace, WA 98043

Lot 3: 6004 232nd St SW, Mountlake Terrace, WA 98043

Lot 4: 6005 232nd Pl SW, Mountlake Terrace, WA 98043

Lot 5: 6003 232nd Pl SW, Mountlake Terrace, WA 98043

Lot 6: 6006 232nd Pl SW, Mountlake Terrace, WA 98043

Lot 7: 6004 232nd Pl SW. Mountlake Terrace, WA 98043

Lot 8: 6002 232nd Pl SW. Mountlake Terrace. WA 98043

Lot 9: 6003 233rd Pl SW, Mountlake Terrace, WA 98043

Lot 10: 6005 233rd Pl SW, Mountlake Terrace, WA 98043

Lot 11: 6004 232nd Pl SW, Mountlake Terrace, WA 98043

Lot 12: 6002 233rd Pl SW, Mountlake Terrace, WA 98043







Tiffini Connell (206) 283-5212

www.wccommercialrealty.com



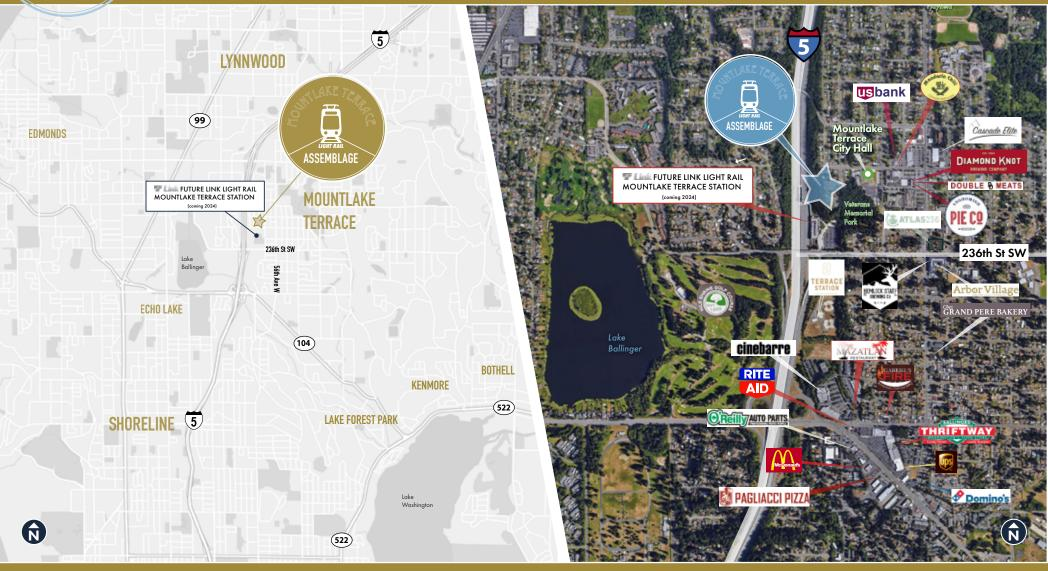
Cori Whitaker (206) 795-4361



MOUNTLAKE TERRACE DEVELOPMENT SITE

For Sale | Best Offer

12 Single-Family Parcels located between 232nd St SW and 233rd Place SW west of 60th Ave W | Mountlake Terrace, WA 98043









Tiffini Connell (206) 283-5212

www.wccommercialrealty.com



Cori Whitaker (206) 795-4361











TOTAL POPULATION

1-Mile: 14,820 3-Mile: 146.043 5-Mile: 324,465



TOTAL EMPLOYEES

1-Mile: 4,050 3-Mile: 46,002 5-Mile: 91,515



AVERAGE HOUSEHOLD INCOME

1-Mile: \$95,625 3-Mile: \$112,698 5-Mile: \$116,931







Tiffini Connell (206) 283-5212

www.wccommercialrealty.com



Cori Whitaker (206) 795-4361